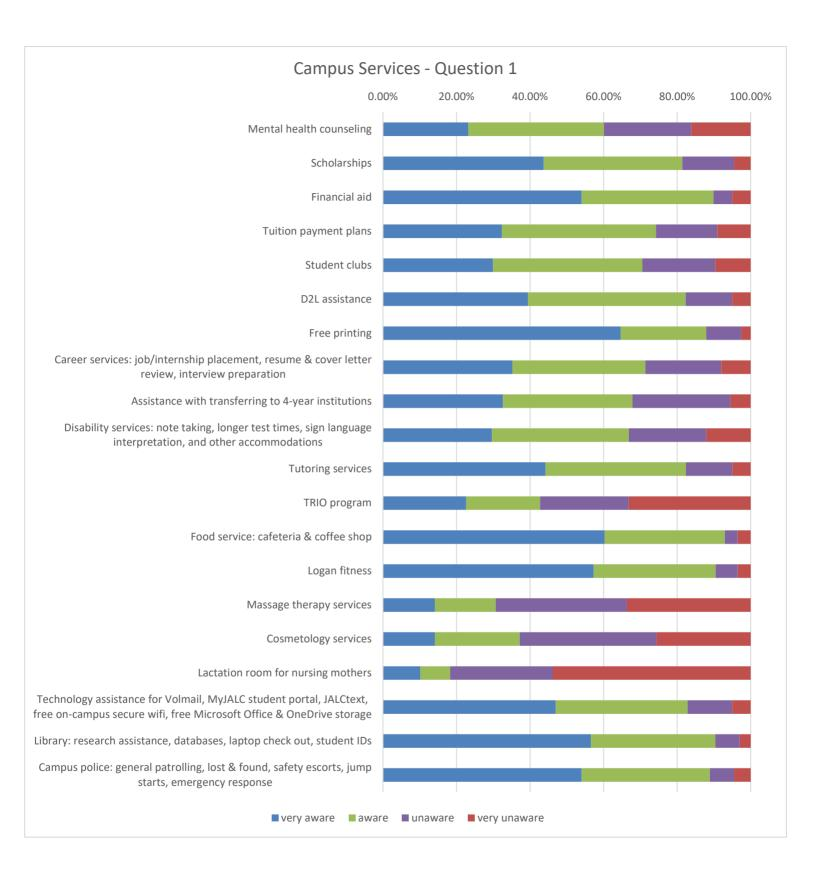
John A. Logan College

Student Senate 15th Annual Student Voice Survey Spring 2022

CAMPUS SERVICES								
Question 1:								
Please indicate your level of awareness of each service:	very aware	aware	unaware	very unaware	Weighted Average			
Mental health counseling	23.23%	36.87%	23.74%	16.16%	2.67			
Scholarships	43.72%	37.69%	14.07%	4.52%	3.21			
Financial aid	54.04%	35.86%	5.05%	5.05%	3.39			
Tuition payment plans	32.32%	41.92%	16.67%	9.09%	2.97			
Student clubs	29.95%	40.61%	19.80%	9.64%	2.91			
D2L assistance	39.39%	42.93%	12.63%	5.05%	3.17			
Free printing	64.65%	23.23%	9.60%	2.53%	3.50			
Career services: job/internship placement, resume & cover letter review, interview preparation	35.18%	36.18%	20.60%	8.04%	2.98			
Assistance with transferring to 4-year institutions	32.66%	35.18%	26.63%	5.53%	2.95			
Disability services: note taking, longer test times, sign language interpretation, and other accommodations	29.65%	37.19%	21.11%	12.06%	2.84			
Tutoring services	44.22%	38.19%	12.56%	5.03%	3.22			
TRIO program	22.61%	20.10%	24.12%	33.17%	2.32			
Food service: cafeteria & coffee shop	60.30%	32.66%	3.52%	3.52%	3.50			
Logan fitness	57.29%	33.17%	6.03%	3.52%	3.44			
Massage therapy services	14.07%	16.58%	35.68%	33.67%	2.11			
Cosmetology services	14.07%	23.12%	37.19%	25.63%	2.26			
Lactation room for nursing mothers	10.15%	8.12%	27.92%	53.81%	1.75			
Technology assistance for Volmail, MyJALC student portal, JALCtext, free on-campus secure wifi, free Microsoft Office & OneDrive storage	46.97%	35.86%	12.12%	5.05%	3.25			
Library: research assistance, databases, laptop check out, student IDs	56.57%	33.84%	6.57%	3.03%	3.44			
Campus police: general patrolling, lost & found, safety escorts, jump starts, emergency response	54.04%	34.85%	6.57%	4.55%	3.38			

Answered 199 Skipped 4



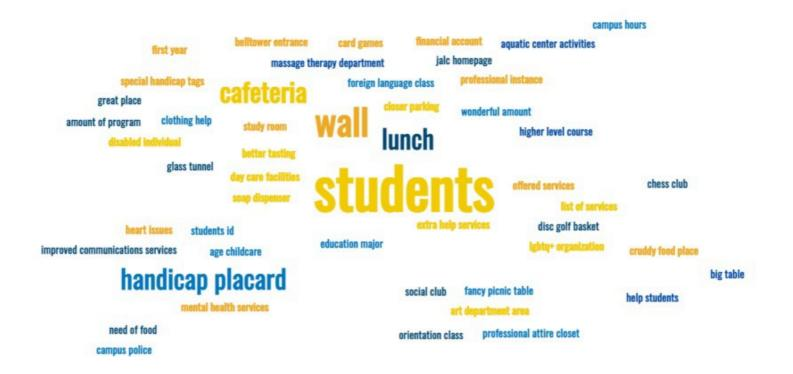
Question 2:

What ideas do you have for improving the services listed above?



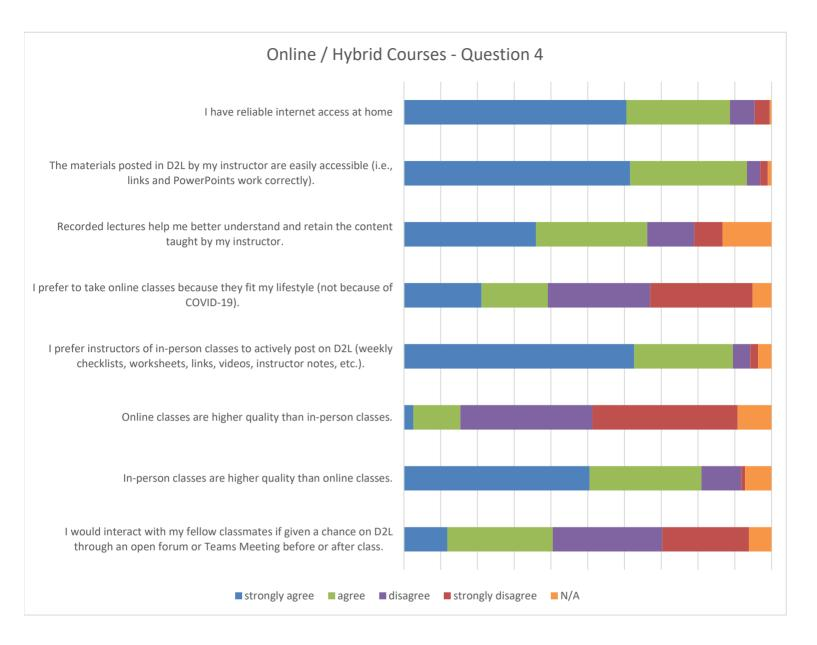
Question 3:

If there are other services you want the College to add, please describe



ONLINE / HYBRID COURSES							
Question 4:							
Please indicate your level of agreement as follows:	strongly agree	agree	disagree	strongly disagree	N/A	Weighted Average	
I have reliable internet access at home	60.51%	28.21%	6.67%	4.10%	0.51%	3.46	
The materials posted in D2L by my instructor are easily accessible (i.e., links and PowerPoints work correctly).	61.54%	31.79%	3.59%	2.05%	1.03%	3.54	
Recorded lectures help me better understand and retain the content taught by my instructor.	35.90%	30.26%	12.82%	7.69%	13.33%	3.09	
I prefer to take online classes because they fit my lifestyle (not because of COVID-19).	21.13%	18.04%	27.84%	27.84%	5.15%	2.34	
I prefer instructors of in-person classes to actively post on D2L (weekly checklists, worksheets, links, videos, instructor notes, etc.).	62.63%	26.84%	4.74%	2.11%	3.68%	3.56	
Online classes are higher quality than in-person classes.	2.56%	12.82%	35.90%	39.49%	9.23%	1.78	
In-person classes are higher quality than online classes.	50.52%	30.41%	10.82%	1.03%	7.22%	3.41	
I would interact with my fellow classmates if given a chance on D2L through an open forum or Teams Meeting before or after class.	11.79%	28.72%	29.74%	23.59%	6.15%	2.31	

Answered 196 Skipped 7



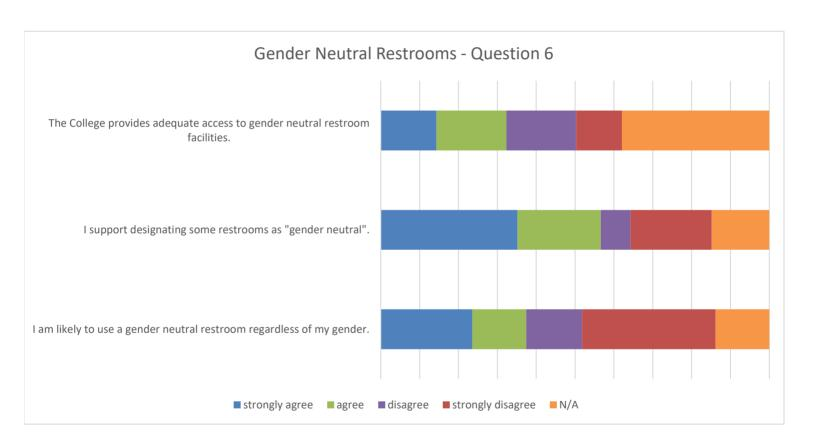
Question 5:

What ideas do you have for improving online and/or hybrid classes?



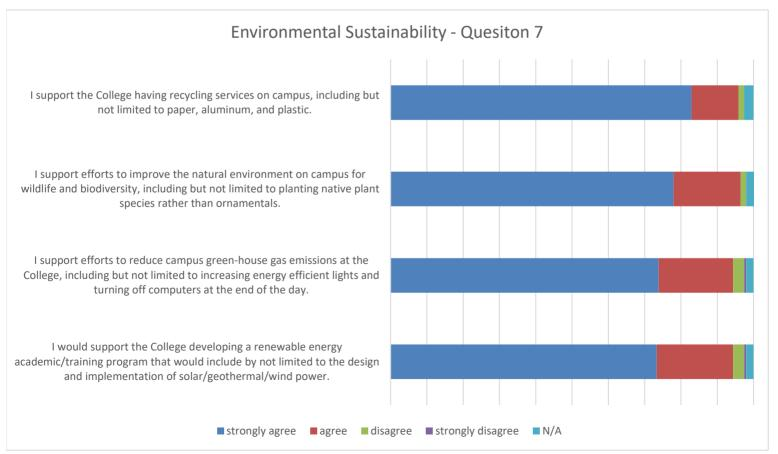
GENDER NEUTRAL RESTROOMS							
Question 6:							
Please indicate your level of agreement as follows:	strongly agree	agree	disagree	strongly disagree	N/A	Weighted Average	
The College provides adequate access to gender neutral restroom facilities.	14.36%	17.95%	17.95%	11.79%	37.95%	2.56	
I support designating some restrooms as "gender neutral".	35.20%	21.43%	7.65%	20.92%	14.80%	2.83	
I am likely to use a gender neutral restroom regardless of my gender.	23.59%	13.85%	14.36%	34.36%	13.85%	2.31	

Answered 196 Skipped 7



Question 7:							
Please indicate your level of agreement as follows:	strongly agree	agree	disagree	strongly disagree	N/A	Weighted Average	
I support the College having recycling services on campus, including but not limited to paper, aluminum, and plastic.	82.90%	12.95%	1.55%	0.00%	2.59%	3.84	
I support efforts to improve the natural environment on campus for wildlife and biodiversity, including but not limited to planting native plant species rather than ornamentals.	77.95%	18.46%	1.54%	0.00%	2.16%	3.78	
I support efforts to reduce campus green-house gas emissions at the College, including but not limited to increasing energy efficient lights and turning off computers at the end of the day.	73.85%	20.51%	3.08%	0.51%	2.05%	3.71	
I would support the College developing a renewable energy academic/training program that would include by not limited to the design and implementation of solar/geothermal/wind power.	73.33%	21.03%	3.08%	0.51%	2.05%	3.71	





Question 8:

If you could change one thing at John A. Logan College, what would it be?



Question 9:

What is your favorite thing about John A. Logan College?

